

mel.o™ spec sheet

driver housing / power head

extruded aluminum with silver anodized or black anodized finish, acts as heat sink as well. also available in painted finishes listed below.

diffuser

.25" parabolic matte white acrylic with .125" top acrylic dome available in a variety of colors.

bottom lens (optional)

P95 frosted acrylic bottom lens solvent welded to bottom of parabolic diffuser.

LED module

COB array in 2700K, 3000K, 3500K, or 4000K. (call factory for 5000K) (80+ cri standard) optional 90cri (see below). under normal operating conditions, the LEDs employed are rated for >50,000hrs L70 (6.8K) per IES TM-21 from LM-80 test data.

driver

integral, programmable, UL class P, class 2, universal input (120-277v), constant current, 0-10v dimming, 1% minimum dimming level, PF >.9, THD <20%, protections include open and short circuit, overload and over temperature.

mounting

5" dia. spun steel canopy in satin white with single or dual stainless steel cables and field adjustable grippers that allow for exact AFF mounting heights.

premium mountings

colored cloth cord (optional)

extruded aluminum canopy painted to match fixture. ultrathin vertical stainless steel cable and field adjustable gripper that allow for exact AFF mounting heights. cloth-covered power cord color options listed below. cord requires special stripping tool (link).

power over cable (optional)

extruded aluminum canopy painted to match fixture. Class 2 LED powered suspension system that suspends and powers the fixture with thin stainless steel copper-core conductive cables, providing a clean look without the need for a separate power cord. powered suspension requires cable cutter (link) specifically designed to cut stainless steel aircraft cable from 1/32" to 1/8".

emergency

recommend use of inverter (by other). optional WREM: wired for remote EM battery (by other). if using WHPC, SBPC, or BKPC cords, 2nd power cord required.



catalog number

size	top	CCT	lumens
P8112	dome	27 2700K	FX 1750 lm
12"dia X 17"ht	A amber B blue	30 3000K	LO 2500 lm
P8118 18"dia X 21"ht	W white	35 3500K	HI 3200 lm
		40 4000K	HX 4350 lm
			CL* xxxx Im

*custom lumens consult factory

p	owerhea	ad
•	finish	

AN silver anodized **ANB** anodized black

painted finish

BN brown
BR brick red
BS brass

BU blueBZ bronze

CP champagneGM gun metal

GR green

MB military blue

MN mint

MW matte white

OR orangePL purple

RD red

SS satin silver

TG textured gray

TW textured white

YO yellow

premium finish

RAL specify RAL#

power cord

WHPC white power cord and canopy

BKPC black power cord and canopy

SBPC silver braid power cord and white canopy

premium

(driver canopy required)
(not available w/ 12ft option)

BUPC blue cloth cord

ORPC orange cloth cord

PLPC purple cloth cord

RDPC red cloth cord

WGPC white & gray dot cloth cord

POC power over cable

options

3FT 36" cable6FT 72" cable

12FT 144" cable*

d 90CRI

BL

WREM

frosted acrylic bottom lens, solvent welded.

VHS 2-point vertical

hanging system

wired for remote EM battery pack (by other)

(by other) (see note above)

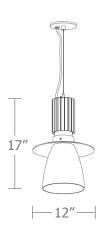
*not available with premium power cords































		Watts	Amps			
Cat No	Delivered Lumens*	120V / 277V		277V		
P8112 FX	1750	14	.12	.05		
P8112 LO	2500	20	.17	.07		
	ies file ‡	ies file # 17549, # 17550**, # 17554				
P8112 HI	3200	29	.24	.10		
	ies file # 19342 & # 19343**					
P8112 HX	4350	38	.32	.14		
P8118 FX	1750	14	.12	.05		
P8118 LO	2500	20	.17	.07		
	ies file # 19352					
P8118 HI	3200	29	.24	.10		
	ies file # 17555					
P8118 HX	4350	38	.32	.14		



^{*}delivered lumens based on 4000K, 80+ cri (90cri multiplier .83)
**includes bottom lens option (BL multiplier .90)

Powder Coat Paint Finishes



For accurate color verification, actual finish samples are available upon request.

Premium Finishes*



RAL#

*Available on select series. Consult product submittal for availability.

